



ULTRA LOW VF SCHOTTKY RECTIFIER

VOLTAGE 100 Volt CURRENT 30 Ampere

FEATURES

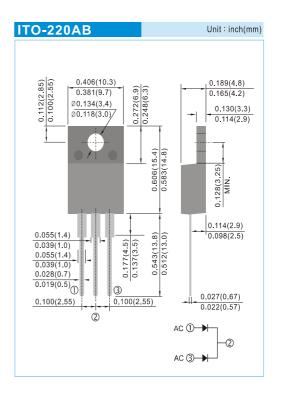
- Ultra low forward voltage drop, low power loss
- · High efficiency operation
- Lead free in compliance with EU RoHS 2011/65/EU directive
- Green molding compound as per IEC61249 Std. . (Halogen Free)

MECHANICAL DATA

• Case: ITO-220AB, Plastic

• Terminals : Solderable per MIL-STD-750, Method 2026

• Weight: 0.056 ounces, 1.6 grams.



MAXIMUM RATINGS(TA=25°C unless otherwise noted)

PARAMETER		SYMBOL	VALUE	UNIT
Maximum repetitive peak reverse voltage		VRRM	100	V
Maximum rms voltage		VRMS	70	V
Maximum dc blocking voltage		VR	100	V
Maximum average forward rectified current	per device per diode	I F(AV)	30 15	А
Peak forward surge current : 8.3ms single half sine-wave superimposed on rated load	per diode	IFSM	200	А
Typical thermal resistance per diode	(Note 1)	R⊖JC	5.5	°C/W
Operating junction temperature range		TJ	-55 to + 150	°C
Storage temperature range		Тѕтс	-55 to + 150	°C

Note: 1. Device mounted on a infinite heatsink, then measured the center of the marking side.





ELECTRICAL CHARACTERISTICS(TA=25°C unless otherwise noted)

PARAMETER	SYMBOL	TEST CONDITIONS		MIN.	TYP.	MAX.	UNIT
Breakdown voltage per diode	VBR	I R=0.5mA		100	-	-	V
Instantaneous forward voltage per diode	VF	I F=3A I F=5A I F=15A	TJ=25°C	- - -	0.45 0.49 0.67	- - 0.72	V
		I F=3A I F=5A	TJ=125°C	-	0.36 0.44	1 1	V
D		VR=70V	TJ=25°C	-	5	-	μА
Reverse current per diode	IR	VR=100V	TJ=25°C TJ=125°C	-	- 8.5	100 -	μA mA

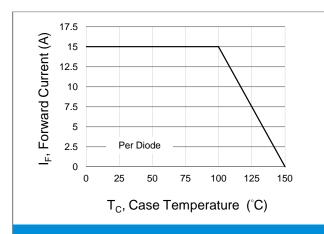


Fig.1 Forward Current Derating Curve

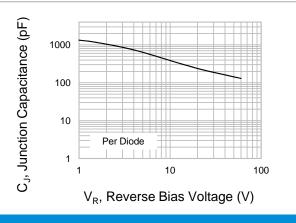


Fig.2 Typical Junction Capacitance

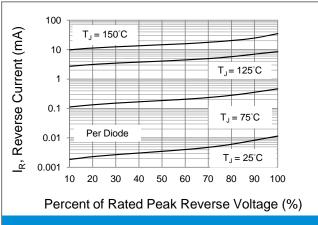


Fig.3 Typical Reverse Characteristics

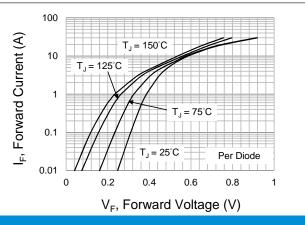


Fig.4 Typical Forward Characteristics





Part No_packing code_Version

SBT30100VFCT_T0_00001

For example:



Packing Code XX				Version Code XXXXX			
Packing type	1 st Code	Packing size code	2 nd Code	HF or RoHS	1 st Code	2 nd ~5 th Code	
Tape and Ammunition Box (T/B)	Α	N/A	0	HF	0	serial number	
Tape and Reel (T/R)	R	7"	1	RoHS	1	serial number	
Bulk Packing (B/P)	В	13"	2				
Tube Packing (T/P)	Т	26mm	Х				
Tape and Reel (Right Oriented) (TRR)	S	52mm	Y				
Tape and Reel (Left Oriented) (TRL)	L	PANASERT T/B CATHODE UP (PBCU)	U				
FORMING	F	PANASERT T/B CATHODE DOWN (PBCD)	D				





Disclaimer

- Reproducing and modifying information of the document is prohibited without permission from Panjit International Inc..
- Panjit International Inc. reserves the rights to make changes of the content herein the document anytime without notification. Please refer to our website for the latest document.
- Panjit International Inc. disclaims any and all liability arising out of the application or use of any product including damages incidentally and consequentially occurred.
- Panjit International Inc. does not assume any and all implied warranties, including warranties
 of fitness for particular purpose, non-infringement and merchantability.
- Applications shown on the herein document are examples of standard use and operation.
 Customers are responsible in comprehending the suitable use in particular applications.
 Panjit International Inc. makes no representation or warranty that such applications will be suitable for the specified use without further testing or modification.
- The products shown herein are not designed and authorized for equipments requiring high level of reliability or relating to human life and for any applications concerning life-saving or life-sustaining, such as medical instruments, transportation equipment, aerospace machinery et cetera. Customers using or selling these products for use in such applications do so at their own risk and agree to fully indemnify Panjit International Inc. for any damages resulting from such improper use or sale.
- Since Panjit uses lot number as the tracking base, please provide the lot number for tracking when complaining.